

Tel: 01452 348208 info@thomasproperty.co.uk











6 Eagle Way, Gloucester, GL4 4WS

Offers Over £240,000


Nestled in the charming area of Abbeydale, Gloucester, this delightful detached house at Eagle Way presents an excellent opportunity for both families and firsttime buyers. The property boasts three well-proportioned bedrooms rooms of good proportions..

This property offers a low maintenance garden with rear access leading to its allocated parking space and garage. Additionally, the absence of an onward chain simplifies the buying process, allowing for a smoother transition into your new abode.

With its prime location in Abbeydale, residents will benefit from a friendly community atmosphere, along with access to local amenities and transport links.

- Three Bedrooms
- Garage With Parking
 - Well Presented
 - Semi Detached
- Gas Central Heating
 - Chain Free

rightmove △










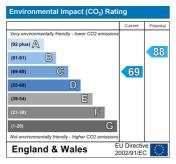
Zoopla

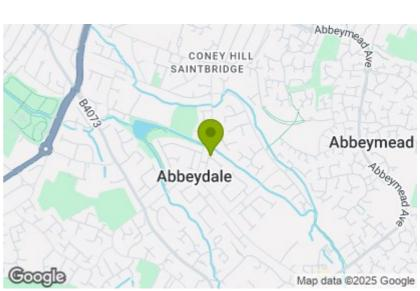
propertymark

propertymark

PROTECTED PROTECTED







These particulars, whilst believed to be accurate are set out as a general outline only for guidance and do not constitute any part of an offer or contract. Intending purchasers should not rely on them as statements of representation of fact, but must satisfy themselves by inspection or otherwise as to their accuracy. No person in this firms employment has the authority to make or give any representation or warranty in respect of the property.

www.thomasproperty.co.uk